

Snapshot 2013

Fast facts for decision makers

The University of Oregon is a comprehensive public research university that serves its students and the people of Oregon, the nation, and the world through the creation and transfer of knowledge in the liberal arts, the natural and social sciences, and the professions. It is one of only two universities in the greater Pacific Northwest with membership in the prestigious Association of American Universities, an association of 62 leading public and private research universities in the United States and Canada.

The UO is designated by the Carnegie Foundation as a top-tier research university. The UO offers nearly 200 comprehensive academic programs and hosts more than 20 research centers and institutes.

The State Board of Higher Education voted unanimously on June 15, 2012, to appoint Michael R. Gottfredson as the

seventeenth president of the University of Oregon, starting August 1, 2012. He previously served as executive vice chancellor and provost and professor of Criminology, Law and Society at the University of California at Irvine since 2000. His research specializations include the causes of crime and delinquency and the criminal process. His work on the connection between early childhood experiences and delinquency and crime is widely cited (*A General Theory of Crime*).

President Gottfredson is determined that the University of Oregon, one of the nation's premier public research universities, will provide the best possible educational experience to Oregonians and continue to bring the best minds anywhere to the UO, enhancing the quality of life for the state, the nation, and the world.

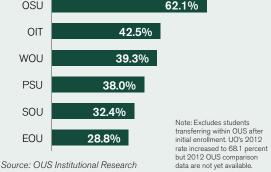
STUDENTS: FALL 2012

	UO	OUS
Fall 2012 headcount	24,591	101,393
Total FTE enrollment	23,378	82,953
Undergraduate headcount	20,829	85,494
Percent 25 or older	8.8%	26.0%
Percent part-time (< 12 hours)	9.0%	23.5%
Graduate and professional headcount	3,762	15,899
Masters, postbaccalaureate	2,023	11,554
Doctoral, first-professional	1,739	4,345
New community college transfers	674	5,087
Entering Freshman Profile		
Average high school GPA	3.56	3.48
Average SAT math score	558	541
Average SAT verbal score	548	530
Percentage Pell eligible	23.1%	
Headcount by Race or Ethnicity		
American Indian and Alaska native	171	1,158
Asian	1,285	5,738
Black-African American	451	2,109
Hispanic-Latino	1,637	7,148
Native Hawaiian-Pacific Islander	137	666
White	16,496	67,840
Two or more races	1,102	3,739
Unknown	656	5,452
Nonresident alien	2,656	7,543

Source: OUS Institutional Research

Six-Year Graduation Rate Fall 2005 Cohort Graduating by 2011 0% 25% 50% 75% UO 66.5% OSU 62.1%

UNIVERSITY SYSTEM COMPARISONS



DEGREES AND CERTIFICATES 2011–12

2011-12			
	UO	ous	% of OUS
TOTAL	5,914	22,109	26.7%
Bachelor's	4,272	15,492	27.6%
Master's	986	3,972	24.8%
Doctoral	170	440	38.6%
First professional	161	305	52.8%
Certificates	325	1,900	17.1%
Source: OUS Institutional	Research		

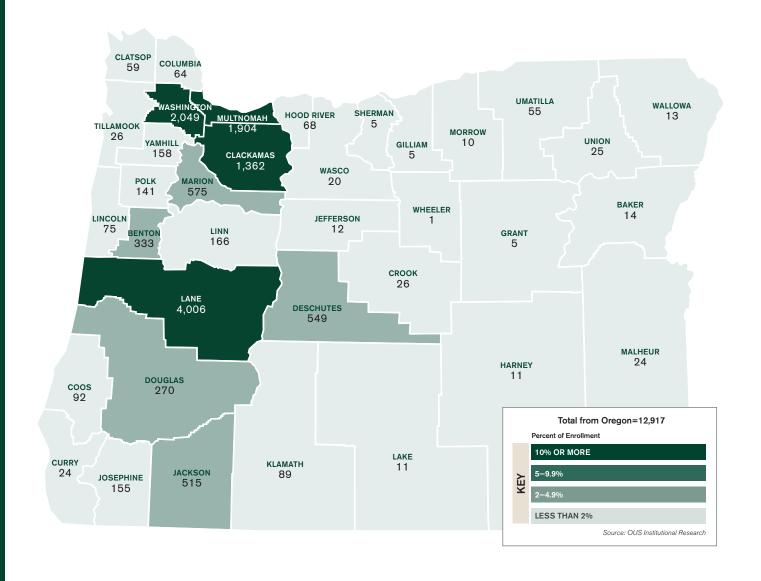
OREGON UNIVERSITY ACRONYMS

EOU: Eastern Oregon University PSU: Portland State University

OIT: Oregon Institute of Technology SOU: Southern Oregon University

OSU: Oregon State University UO: University of Oregon OUS: Oregon University System WOU: Western Oregon University

ENROLLMENT BY OREGON COUNTY, FALL 2012



FACULTY: FALL 2012		
	Headcount	Percent
Full-time instructional faculty		
Full professor	263	17.8%
Associate professor	264	17.9%
Assistant professor	210	14.2%
Instructor or lecturer	250	16.9%
Total full-time	987	66.8%
Part-time instructional faculty	491	33.2%
Total all instructional faculty	1,478	100.0%
Student-faculty ratio	20:1	
Student-faculty ratio is calculated to be the	total fall headcount en	rollment divided

by teaching faculty FTE. Teaching faculty excludes adjunct, visiting, and post-

retirement faculty. Does not include faculty members with a research rank.

Source: UO Institutional Research

	Salary	Salary and Benefits
2001-02	85.0%	89.0%
2002-03	82.9%	87.9%
2003-04	82.0%	88.1%
2004-05	80.1%	86.2%
2005-06	81.8%	89.0%
2006-07	84.3%	91.2%
2007-08	84.5%	95.6%
2008-09	83.3%	92.1%

89.9%

91.6%

95.7%

AVERAGE FACULTY COMPENSATION

Salary reflects the weighted average for professors, associate professors, and assistant professors expressed as a percentage of the average of UO's established peer institutions.

83.6%

85.2%

87.0%

Source: UO Institutional Research

2009-10

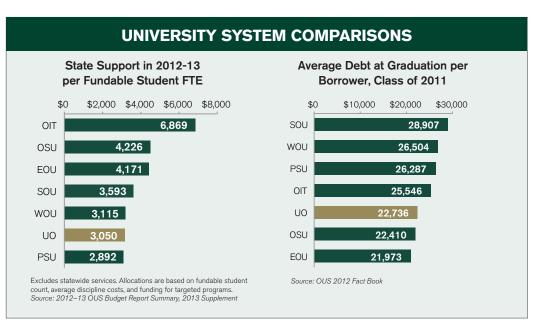
2010-11

2011-12

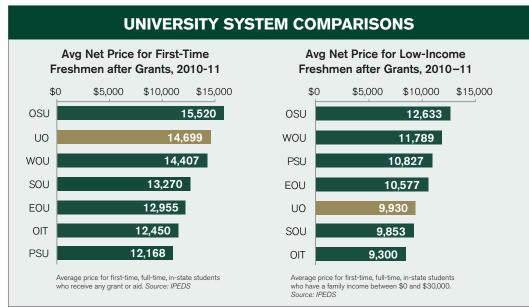
TO PEER AVERAGE

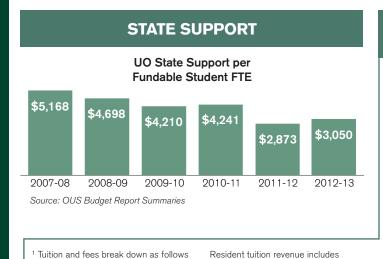
RESIDENT UNDERGRADUATE STUDENT BUDGET: 2012–13 Tuition and fees \$9,310 Room and board \$10,260 Books and supplies \$1,050 Personal and transportation \$2,430 TOTAL \$23,050 Source: UO Enrollment

Management Research









PROJECTIONS Total=\$812,956 Other² (\$ in thousands) 92,577 (11.2%)Tuition and **Auxiliary** Fees1 **Enterprises** 354,551 136,937 (44.7%) (16.5%)Gifts, Grants, and Contracts State 156.359 Appropriation (18.8%) 46,885 ² Other revenues include investment (5.7%)activity, interest expense, other nonoperating items, capital and debt service appropriations, and capital grants

SOURCES OF REVENUE: FY13

(all dollars in thousands):

Resident \$117,016

Nonresident \$226,628

Other \$10,907

\$354,551

TOTAL

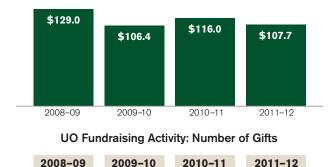
nonresidents who are assessed resident tuition due to a GTF appointment. Other tuition revenue includes family and staff fee, honors differential, summer session, fee remissions, and matriculation fees.

Source: UO Institutional Research

FUNDRAISING

Private support continues to maintain strong momentum since the completion of the last campaign in 2008. FY2012 resulted in \$107 million in gifts, the fifth consecutive year surpassing the \$100 million threshold. Preparations continue in anticipation of the next major campaign and the campus is eager to increase the level of private giving in support of its core mission of research, teaching and community service.

UO Fundraising Totals (\$ in Millions)



46,000

43,300

43,300

Source: UO Office of Development

43,000

CAPITAL PROJECTS

Recently Completed

Central Power Station phase 2

Global Scholars Residence Hall

Lewis Integrative Science Building

Allen Hall expansion and remodel

Current Projects

Huestis basement expansion

Casanova Center expansion

Straub Hall remodel

Future Identified Priority Needs1

Straub and Earl Halls classroom expansion

Science Commons and Research Library expansion and remodel

Chapman Hall renovation, seismic upgrade, deferred maintenance

Huestis Hall second floor renovation

Global Studies Building

Architecture and Allied Arts phase 1

Condon Hall seismic upgrade and deferred maintenance

Museum of Natural and Cultural History

Erb Memorial Student Union expansion and remodel

Student Recreation Center expansion and renovation

University Housing expansion

Appropriate Dispute Resolution center

HEDCO expansion

Many Nations Longhouse expansion, phase 1

Pine Mountain visitor center

Student Success Center

¹ Partially or fully funded through state funds or state financing, i.e., Article XI-F bonds.

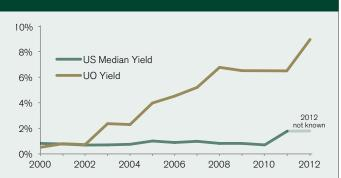
Source: UO Campus Planning

RESEARCH AND OTHER SPONSORED EXPENDITURES

	Total Sponsored Activity (\$ in Millions)	Sponsored Activity Per Faculty (\$)
FY03	\$98.7	\$156,639
FY05	\$101.3	\$162,148
FY07	\$110.3	\$172,918
FY09	\$115.6	\$179,239
FY11	\$124.7	\$182,779
FY12	\$121.7	\$174,610
Source: L	In Institutional Passarch	

Source: UO Institutional Research

RETURN ON RESEARCH THROUGH LICENSING INCOME



The University of Oregon ranks among the top 20 universities in the U.S. for percentage return on research through licensing and innovation.

Source: UO Office for Research, Innovation, and Graduate Education

GRADUATE PROGRAMS RANKED IN THE TOP 20 OR TOP 20%

Anthropology	Geography
Biology	Geological Sciences
Business (MBA)	Interior Architecture
Community and Regional	Landscape Architecture
Planning/Public Administration	Legal Research and Writing
Administration	Physics
Comparative Literature	Psychology
Creative Writing	Special Education
Dispute Resolution	Sports Marketing
Education	Sustainable Business
Entrepreneurship	Practices
Environmental Law	Sustainable Design

Sources: (1) National Research Council 2010 (highest ranking on characteristics rated by faculty members in the field as most important)

(2) U.S. News & World Report, 2013 graduate school rankings

(3) Poets and Writers, 2012 rankings

(4) DesignIntelligence rankings 2012 and 2013

(5) Journal of Planning Education and Research, 2004, 24:6

(6) The Aspen Institute, 2011-12 MBA rankings

(7) Forbes.com, January 26, 2010, Top 15 Biggest Small-Business Competition

(8) Wall Street Journal, September 16, 2006

(9) Net Impact, Business as Unusual 2012

DEGREE OFFERINGS BY COLLEGE

	Bachelor's	Master's	Doctoral	Certificate		Bachelor's	Master's	Doctoral	
School of Architecture and Allied Arts									
Architecture	•	•	•		Metalsmithing and Jewelry	•			
Art	•	•			Museum Studies				
Art History	•	•	•		Nonprofit Management		•		
Arts Management		•			Oregon Leadership in Sustainability				
Ceramics	•				Painting	•			
Community and Regional Planning		•			Photography	•			
					Planning, Public Policy and				
Digital Arts	•				Management	•			
Ecological Design					Printmaking				
Fibers	•				Product Design	•			
Historic Preservation		•			Public Administration		•		
Interior Architecture	•	•	_		Sculpture	•			
Landscape Architecture	•	•	•		Technical Teaching in Architecture				
Material and Product Studies	•								
College of Arts and Sciences									
Anthropology	•	•	•		German	•	•	•	
Applied Physics		•			History	•	•	•	
Asian Studies	•	•			Human Physiology	•	•	•	
Biochemistry	•				Humanities	•			
Biology	•	•	•		International Studies	•	•		
Chemistry	•	•	•		Italian	•	•		
Chinese	•				Japanese	•			
Cinema Studies	•				Judaic Studies	•			
Classics	•	•			Latin American Studies	•			
Comparative Literature	•	•	•		Linguistics	•	•	•	
Computer and Information Science	•	•	•		Marine Biology	•			
Creative Writing		•			Mathematics	•	•	•	
East Asian Languages and Literatures		•	•		Mathematics and Computer Science	•			
Economics	•	•	•		Medieval Studies	•			
English	•	•	•		Philosophy	•	•	•	
Environmental Science	•				Physics	•	•	•	
Environmental Studies	•	•			Political Science	•	•	•	
Environmental Sciences, Studies,									
and Policy			•		Psychology	•	•	•	
Ethnic Studies	•				Religious Studies	•			
Film Studies				•	Romance Languages	•	•	•	
Folklore	•	•		•	Russian and East European Studies	•	•		
French	•	•			Second Language Acquisition and Teaching				
General Science	•				Sociology	•	•	•	
General Social Science	•				Spanish	•	•		
Geography	•	•	•		Theater Arts	•	•	•	
Geological Sciences		•	•		Women's and Gender Studies	•			
Geological Ocietices		•	•		Writing, Public Speaking, and Critical Reasoning				

Source: UO Institutional Research

DEGREE OFFERINGS BY COLLEGE (CONTINUED)

	Bachelor's	Master's	Doctoral	Certificate		3achelor's	Master's	Doctoral	
	Back	Ma	Õ	Cert		Back	Ma	Õ	
Charles H. Lundquist College of Business									
Accounting	•	•	•		General Business		•		
Business Administration	•				Global Management				
Decision Sciences		•	•		Management		•	•	
Finance		•	•		Marketing		•	•	
College of Education									
Communication Disorders and Sciences	•	•	•	•	English Speakers Other Languages				
Continuing Administrator, Superintendent				•	English Speakers Other Languages, Bilingual				
Counseling Psychology			•		Family and Human Services	•			
Counseling, Family, and Human Services		•			Initial Administrator				
Critical and Sociocultural Studies in									
Education			•		Integrated Teaching				
Curriculum and Teacher Education		•	•		Middle-secondary Education				
Early Childhood-Elementary Special Education				•	Middle-secondary Special Education				
Early Intervention-Early Childhood Special Education				•	Music Education				
Educational Foundations	•				School Psychology		•	•	
Educational Leadership		•	•		Special Education		•		
Elementary				•	Special Education: Rehabilitation			•	
Liementary					Opecial Education: Renabilitation				
School of Journalism and Communication									
Communication Ethics				•	Journalism: News-editorial		•		
Journalism	•	•			Journalism: Public Relations	•			
Journalism: Advertising	•	•			Media Studies		•	•	
Journalism: Communication Studies	•				Multimedia Journalism		•		
Journalism: Magazine		•			Strategic Communication		•		
Ü					New Media and Culture				
Colored of Marris and Dance					Now Modia and Caltaro				
School of Music and Dance					latawa dia Masia Tanbarda wa				
Dance		•			Intermedia Music Technology				
Music			•		Music Performance			•	
Music Composition					Musicology				
Music: Conducting			•		Music: Piano Pedagogy			•	
Music Education Music: Jazz Studies	•	•			Music Theory				
School of Law					Environmental and Natural				
Conflict and Dispute Resolution		•			Resources Law		•		
Graduate School					Law			•	
Applied Information Management		•			TOTAL PROGRAM AREAS	77	78	45	
Interdisciplinary Studies: Individualized Program		•				, ,		. •	

Source: UO Institutional Research

An equal-opportunity, affirmative-action institution committed to cultural diversity and compliance with the Americans with Disabilities Act. This publication will be made available in accessible formats upon request. ©2013 University of Oregon DES1013-181bk.